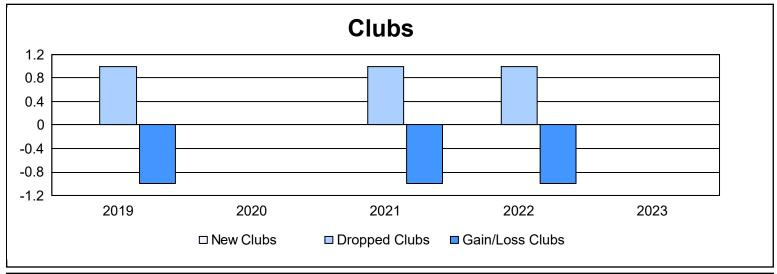
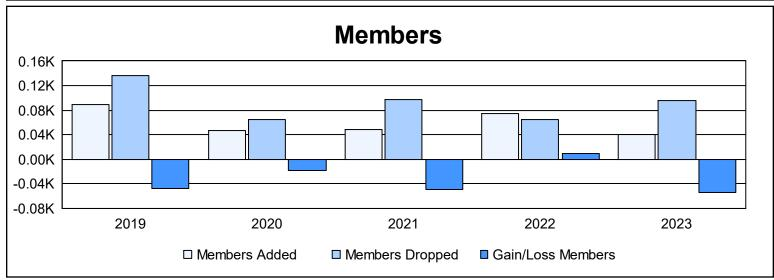
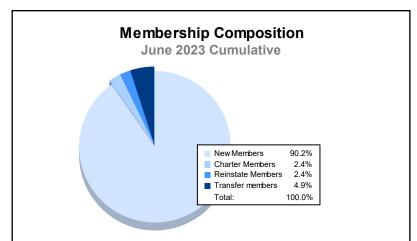
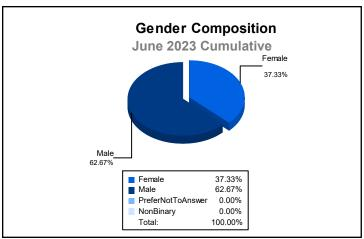
District 14 B As of June 2023 Cumulative

Year	New Clubs	Dropped Clubs	Gain/ Loss Clubs	New Members	Charter Members	Reinstate Members	Transfer Members	Total Member Added	Total Members Dropped	Gain/ Loss Members
2018-2019	0	1	-1	81	0	2	6	89	136	-47
2019-2020	0	0	0	37	0	5	5	47	65	-18
2020-2021	0	1	-1	42	1	5	1	49	98	-49
2021-2022	0	1	-1	69	0	0	5	74	65	9
2022-2023	0	0	0	37	1	1	2	41	95	-54
Average	0	1	-1	53	0	3	4	60	92	-32









MBR0065 Page 2 of 2 9/8/2023 4:11:24PM